



CERTIFICATE OF APPROVAL No CF 221

This is to certify that, in accordance with TS00 General Requirements for Certification of Fire Protection Products

The undermentioned products of

DIXON INTERNATIONAL GROUP LTD (SEALMASTER)

Brewery Road, Pampisford, Cambridge CB22 3HG Tel: 01223 832851 Fax: 01223 837215

Have been assessed against the requirements of the Technical Schedule(s) denoted below and are approved for use subject to the conditions appended hereto:

CERTIFIED PRODUCT

FireGlaze Compound
FireGlaze G30 or LP15 Strip
FireGlaze GL60 Liner
FireGlaze 2000

TECHNICAL SCHEDULE
TS25 Fire Resistant Glass,
Glazing Systems and Materials

Signed and sealed for and on behalf of Exova (UK) Limited trading as Warrington Certification

Paul Duggan
Certification Manager



Issued: 23rd May 2001 Reissued: 22nd January 2018 Valid to: 21st January 2023

Page 1 of 20







FIREGLAZE GLAZING METHODS

This Certificate of Approval relates to the fire resistance of FireGlaze glazing methods when used in timber screens and door leaves, for periods of 30 and 60 minutes fire resistance, as defined in BS 476: Part 22: 1987 subject to the undermentioned conditions.

This certification is designed to demonstrate compliance of the product or system specifically with Approved Document B (England and Wales), Section D of the Technical Standards (Scotland), Technical Booklet E (N. Ireland). If compliance is required to other regulatory or guidance documents there may be additional considerations or conflict to be taken into account.

This product is approved on the basis of:

- i) Initial type testing.
- ii) A design appraisal against TS25.
- iii) Certification of quality management system to BS EN ISO 9001: 2008.
- iv) Inspection and surveillance of factory production control
- v) Audit testing

This Certificate of Approval must be read in conjunction with CERTIFIRE Technical Schedule TS25, Fire Resistant Glass, Glazing Systems and Materials.

The methods covered by this certificate are as follows:

FireGlaze Compound for use in timber doors and hardwood screens for periods of

30 minutes fire resistance

FireGlaze G30 or LP15 Strip for use in timber doors and softwood screens for periods of

30 minutes fire resistance

FireGlaze Compound and GL60 Liner for use in timber doors and hardwood screens for periods of

60 minutes fire resistance

FireGlaze 2000 and GL60 Liner for use in timber doors and softwood or hardwood screens

for periods of 60 minutes fire resistance

General Requirements

Where the system and glass is installed in a timber or steel framed screen, the orientation of the screen shall be no more than $\pm 10^{\circ}$ from the vertical.

There is no restriction to the direction of exposure for the glazing methods i.e. the systems are symmetrical.

The glazing methods shall not be fitted into partitioning systems at a distance higher than 4000mm from finished floor level.

Any number of panes may be included in the screens/door leaves covered below providing the framing system/door leaf is capable of supporting this principle.

Page 2 of 20 Signed E/167

Pal ligg-





FireGlaze Compound in timber door leaves for periods of 30 minutes fire resistance

The glazing material shall be FireGlaze Compound 2mm thick between glass and the beads, full height of the beads. Hardwood or non-combustible material setting blocks shall be used to achieve the required edge cover. The glazing beads shall be of hardwood sections, 25mm wide by 15mm high, chamfered by 20° and fixed using No 8 wood screws 50mm long or 38mm steel pins at a maximum of 150mm centres.

The apertures may be cut directly into a solid core or lined with softwood or hardwood.

This Certificate of Approval relates to apertures of the sizes and using the glasses shown in Table 1 below, when used in conjunction with FireGlaze Compound glazing method:

Table 1

h	Table I	1	
Glass type	Maximum Pane dimension (mm) at any aspect ratio other than 1:1	Maximum Pane dimension (mm) at an aspect ratio of 1:1	Maximum Pane Area (m²)
Pilkington UK Ltd	824	741	0.55
Pyroshield 2			
Pyroguard Ltd	824	741	0.55
Pyrostem			
Schott UK Ltd	824	741	0.55
Pyran S			
Ceramic Glass Ltd	824	741	0.55
Firelite			
Pilkington UK Ltd	824	741	0.55
7 mm Pyrodur Plus 30-104*			
Pilkington UK Ltd	824	741	0.55
Pyrodur 30-201*			
AGC UK Ltd	824	741	0.55
Pyrobelite 7*			
Pilkington UK Ltd	824	741	0.55
15 mm Pyrostop 30/10*			
AGC UK Ltd	824	741	0.55
Pyrobel 16*			
* Reduce width of beads acco	ordingly but beads fixed w	ith screws only	
The aspect ratio of the glass i	may be unlimited within th	nese pane dimensions	

For this application, the following conditions shall also apply:

1. The doorset, including door frame and associated building hardware, should have achieved at least 30 minutes fire resistance when tested, or subsequently assessed by one of the laboratories approved by CERTIFIRE as acceptable for this purpose, to BS 476: Part 22: 1987.

Page 3 of 20 Signed E/167

for ligg-





FireGlaze Compound in timber door leaves for periods of 30 minutes fire resistance

- 2. If the proposed doorset is to be used in double-leaf configuration, the test or assessment evidence should be applicable to double-leaf configurations. Likewise, if the proposed doorset is to be used in the unlatched configuration, the available evidence should be applicable to unlatched doorsets.
- 3. The proposed doorset should also have included a glazed aperture or apertures of the intended size, shape, area and number.
- 4. When used to glaze CERTIFIRE approved doorsets which have smaller apertures than allowed in this certificate, the aperture sizes specified in the doorset certificate shall take precedence.
- 5. The door leaves shall consist of timber faces coupled with timber or other cellulosic cores of minimum overall leaf thickness, 44 mm.

Page 4 of 20 Signed E/167

Pal lygg-





certifire

CERTIFICATE No CF 221 DIXON INTERNATIONAL GROUP LTD (SEALMASTER)

FireGlaze Compound in timber framed screens for periods of 30 minutes fire resistance

For this application the following conditions shall apply:

Where the framing system is to be **hardwood** sections, the beads shall be 25mm wide by 15mm high, chamfered by 15° and fixed using either 38mm long No 8 wood screws or steel pins 32mm long.

The timber for the screen and beads shall have a minimum density of 600kg/m³ with a minimum section size of 80mm by 25mm. Ash and beech are not acceptable.

The fixings shall be at a maximum of 150mm centres.

The glass shall be glazed into the screen using FireGlaze compound 15mm by 2mm intumescent material, between the glass and the beads. Hardwood or non-combustible material setting blocks shall be used to achieve the required edge cover.

This certificate of approval relates to apertures of the sizes and the glasses shown in Table 2 below when used in conjunction with FireGlaze compound glazing method.

Table 2

1000 2			
Glass type	Maximum Pane dimension (mm) at any aspect ratio other than 1:1	Maximum Pane dimension (mm) at an aspect ratio of 1:1	Maximum Pane Area (m²)
Pilkington UK Ltd Pyroshield 2	3500	2835	8.04
Pyroguard UK Ltd Pyrostem	3500	2835	8.04
Schott UK Ltd Pyran S	3000	2835	8.04
Pilkington UK Ltd Pyrodur 30-201	2000	1673	2.8
Pilkington UK Ltd 7mm Pyrodur Plus 30-104	2000	1673	2.8
AGC UK Ltd Pyrobelite 7	2000	1673	2.8
Pilkington UK Ltd 15 mm Pyrostop 30/10*	3000	2291	5.25
AGC UK Ltd Pyrobel 16	2300	1661	2.76
Ceramic Glass Ltd Firelite	2000	1673	2.8
The aspect ratio of the glass	may be unlimited within th	nese pane dimensions.	

Page 5 of 20 Signed E/167

Pal lygg-





FireGlaze G30 or LP15 Strip in timber door leaves for periods of 30 minutes fire resistance

The glazing material shall be FireGlaze G30 or LP15 Strip 15mm by 2mm between the glass and the beads. Hardwood or non-combustible material setting blocks shall be used to achieve the required edge cover. The glazing beads shall be of hardwood sections, 25mm wide by 15mm high, chamfered by 20° and fixed using No 8 wood screws 50mm long or 38mm steel pins at a maximum of 150 mm centres.

The apertures may be cut directly into a solid core or lined with softwood or hardwood.

This Certificate of Approval relates to apertures of the sizes and using the glasses shown in Table 3 below when used in conjunction with FireGlaze G30 or LP15 glazing method:

Table 3

Glass type	Maximum Pane dimension (mm) at any aspect ratio other than 1:1	Maximum Pane dimension (mm) at an aspect ratio of 1:1	Maximum Pane Area (m²)
Pilkington UK Ltd	824	741	0.55
Pyroshield 2			
Pyroguard Ltd	824	741	0.55
Pyrostem			
Schott UK Ltd	824	741	0.55
Pyran S			
Ceramic Glass Ltd	824	741	0.55
Firelite			
Pilkington UK Ltd	824	741	0.55
7mm Pyrodur Plus 30-104*			
Pilkington UK Ltd	824	741	0.55
Pyrodur 30-201*			
AGC UK Ltd	824	741	0.55
Pyrobelite 7*			
Pilkington UK Ltd	824	741	0.55
15 mm Pyrostop 30/10*			
AGC UK Ltd	824	741	0.55
Pyrobel 16*			
* Reduce width of beads acco	ordingly but beads fixed w	ith screws only	
The aspect ratio of the glass may be unlimited within these pane dimensions			

For this application, the following conditions shall also apply:

1. The doorset, including door frame and associated building hardware, should have achieved at least 30 minutes fire resistance when tested, or subsequently assessed by one of the laboratories approved by CERTIFIRE as acceptable for this purpose, to BS 476: Part 22: 1987.

Page 6 of 20 Signed E/167

fol ligg-





FireGlaze G30 or LP15 Strip in timber door leaves for periods of 30 minutes fire resistance

- 2. If the proposed doorset is to be used in double-leaf configuration, the test or assessment evidence should be applicable to double-leaf configurations. Likewise, if the proposed doorset is to be used in the unlatched configuration, the available evidence should be applicable to unlatched doorsets.
- 3. The proposed doorset should also have included a glazed aperture or apertures of the intended size, shape, area and number.
- 4. When used to glaze CERTIFIRE approved doorsets which have smaller apertures than allowed in this certificate, the aperture sizes specified in the doorset certificate shall take precedence.
- 5. The door leaves shall consist of timber faces coupled with timber or other cellulosic cores of minimum overall leaf thickness, 44 mm.

Page 7 of 20 Signed E/167

Pol lyg-

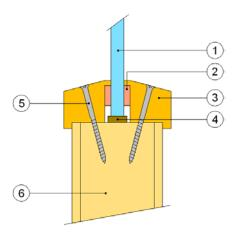




FireGlaze G30 or LP15 Strip for use in timber doors for periods of 30 minutes fire resistance

For this application the following conditions shall apply:

The glass shall be glazed within a previously fire tested or CERTIFIRE approved timber based doorset utilising the following basic specification:



- I Glass (see Table 3 below)
- 2 FireGlaze G30 or LP15 Strip glazing system (10x2 mm)
- 3 Softwood or hardwood (min. density 460 kg/m³) glazing beads 20 mm wide by x 15 mm high, may be chamfered by approximately 20° or square, bolection return optional.
- 4 Non-combustible/hardwood setting blocks
- No. 8 Screws or steel pins, 38 mm long at 200 mm centres
- 6 Nominally 44 mm thick FD30 door leaf or thicker if required to accommodate beads and glass at the required dimensions

The doorset shall be CERTIFIRE approved or have test evidence for the inclusion of apertures of the proposed dimensions. The apertures may be cut directly into a solid core or lined with softwood or hardwood.

Page 8 of 20 Signed E/167

Pol ligg-





FireGlaze G30 or LP15 Strip for use in timber doors for periods of 30 minutes fire resistance (continued)

This Certificate of Approval relates to apertures of the sizes and using the glasses shown in Table 3 below, when used in conjunction with the FireGlaze G30 or LP15 Strip glazing system:

Table 3

	1 4510 0			
Glass type	Maximum Height (mm)	Maximum Width (mm)	Maximum Area (m²)	
Pyroshield™2	2318 (at 754 wide)	931 (at 1855 high)	1.72	
Pyrostem	1980 (at 706 wide)	818 (at 1707 high)	1.40	
Pyran S 6 mm	1940 (at 720 wide)	800 (at 1750 high)	1.40	
Pyrodur Plus 7mm	875 (at 750 wide)	800 (at 800 high)	0.66	
Pyrobelite 7 mm	2300 (at 747 wide)	890 (at 1932 high)	1.72	
Pyroguard Clear & Wired 7 mm	2125 (at 301 wide)	610 (at 1049 high)	0.64	
Pyroguard Clear & Wired 11 mm	2125 (at 301 wide)	610 (at 1049 high)	0.64	
Pyroguard 7 mm/ toughened glass IGU ⁽¹⁾	1210 (at 610 wide)	610 (at 1210 high)	0.74	
Pyrodur 10 mm	875 (at 750 wide)	800 (at 800 high)	0.66	
Fireswiss Foam ⁽²⁾	2125 (at 300 wide)	800 (at 800 high)	0.64	

Circular apertures up to 500 mm in diameter using any of the above glasses are approved. Beads shall be made up of no more than 8 sections and shall be tongue and groove jointed, stapled and glued.

The aspect ratio of the glass may be unlimited within these pane dimensions

- (1) For this system the glazing beads shall be hardwood of minimum density 650 kg/m³, sections, 16.5 mm wide by 25 mm high with a 5 mm by 5 mm bolection return, chamfered by approximately 15° and fixed using, 40 mm long steel pins or screws at a maximum of 150mm centres and angled at 30°. A secondary 6 mm thick hardwood liner (min. density 500 kg/m³) shall be used to line apertures cut within all substrates.
- (2) For this system the glazing beads shall be hardwood of minimum density 500 kg/m³, sections, 25 mm wide by 23 mm high with a 5 mm by 5 mm bolection return, chamfered by approximately 15° and fixed using, 38 mm long steel pins or screws at a maximum of 150mm vertical and 100 mm horizontal centres and angled at 15°. A secondary 6 mm thick hardwood liner (min. density 500 kg/m³) shall be used to line apertures cut within all substrates.

Page 9 of 20 Signed E/167

Pal lygg-





FireGlaze G30 or LP15 Strip in timber frames screens for periods of 30 minutes fire resistance

The timber for the screen shall have a minimum density of 510kg/m³ with a minimum section size of 95mm by 45mm. The beads shall be a minimum size of 25mm wide by 15mm high, chamfered by 20° and fixed using steel pins or screws 50mm long.

The fixings shall be at a maximum of 150mm centres.

The glass shall be glazed into the screen using FireGlaze G30 or LP15 strip 15 by 2mm intumescent material, between the glass and the beads. Hardwood or non-combustible material setting blocks shall be used to achieve the required edge cover.

This Certificate of Approval relates to apertures of the sizes and using the glasses shown in Table 4 below, when used in conjunction with FireGlaze G30 or LP15 Strip glazing method:

Table 4

Glass type	Maximum Pane	Maximum Pane	Maximum Pane
	dimension (mm) at	dimension (mm) at	Area
	any aspect ratio	an aspect ratio of 1:1	(m²)
	other than 1:1	•	` ,
Pilkington UK Ltd	3500	2835	8.04
Pyroshield 2			
Pyroguard UK Ltd	3500	2835	8.04
Pyrostem			
Schott UK Ltd	3000	2835	8.04
Pyran S			
Pilkington UK Ltd	2000	1673	2.8
Pyrodur 30-201			
Pilkington UK Ltd	2000	1673	2.8
7mm Pyrodur Plus 30-104			
AGC UK Ltd	2000	1673	2.8
Pyrobelite 7			
Pilkington UK Ltd	3000	2291	5.25
15 mm Pyrostop 30/10*			
AGC UK Ltd	2300	1661	2.76
Pyrobel 16			
Ceramic Glass Ltd	2000	1673	2.8
Firelite			
The aspect ratio of the glass	s may be unlimited within	these pane dimensions.	

Page 10 of 20 Signed E/167

fol ligg-

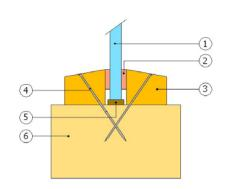




FireGlaze G30 or LP15 Strip for use in timber screens for periods of 30 minutes fire resistance

For this application the following conditions shall apply:

The glass shall be glazed within a previously fire tested or CERTIFIRE approved timber based doorset utilising the following basic specification:



- 1 Glass (see Table 4 below)
- 2 FireGlaze G30 or LP15 Strip glazing system
- 3 Hardwood (min. density 650 kg/m³) glazing beads 20 mm wide by x 15 mm high, chamfered by approximately 20°
- 4 No. 8 Screws or steel pins, 38 mm long at 150 mm centres
- 5 Non-combustible/hardwood setting blocks
- 6 Hardwood (min. density 650 kg/m³) section 25 mm x 80 mm minimum

This Certificate of Approval relates to apertures of the sizes and using the glasses shown in Table 4 below, when used in conjunction with the FireGlaze G30 or LP15 Strip glazing system:

Table 4

		<u> </u>	
Glass type	Maximum Height (mm)	Maximum Width (mm)	Maximum Area (m²)
Pyroshield™2	3308 (at 1000 wide)	1200 (at 2757 high)	3.30
Pyran S 6 mm	3308 (at 1000 wide)	1200 (at 2757 high)	3.30
Pyrodur Plus 7 mm	2050 (at 1200 wide)	1200 (at 2050 high)	2.46
Pyrobelite 7 mm	2900 (at 840 wide)	1200 (at 2483 high)	2.98
Pyrostop 15 mm	3000 (at 1750 wide)	2291 (at 2291 high)	5.25
The aspect ratio of th	e glass may be unlimited with	in these pane dimensions	

Page 11 of 20 Signed E/167

Pal ligg-

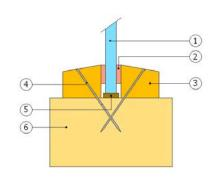




FireGlaze G30 or LP15 Strip for use in timber screens for periods of 30 minutes fire resistance (continued)

For this application the following conditions shall apply:

The glass shall be glazed within a previously fire tested or CERTIFIRE approved timber based doorset utilising the following basic specification:



- 1 Glass (see Table 5 below)
- 2 FireGlaze G30 or LP15 Strip glazing system
- 3 Glazing beads (see Table 5 below)
- 4 Screws or pins (see Table 5 below)
- 5 Non-combustible/hardwood setting blocks
- 6 Hardwood frame (see Table 5 below)

This Certificate of Approval relates to apertures of the sizes and using the glasses shown in Table 5 below, when used in conjunction with the FireGlaze G30 or LP15 Strip glazing system:

Table 5

Glass type	Maximum Height (mm)	Maximum Width (mm)	Maximum Area (m²)
Pyroguard clear & wired 7 mm ⁽¹⁾	2000 (at 1200 wide)	1200 (at 2000 high)	2.40
Pyroguard clear & wired 11 mm ⁽²⁾	2100 (at 1575 wide)	1575 (at 2100 high)	3.30
Fireswiss Foam 60/30 ⁽³⁾	2600 (at 500 wide)	2600 (at 500 high)	1.30
Pyroguard/ toughened IGU ⁽¹⁾	2000 (at 1200 wide)	1200 (at 2000 high)	2.40
Pyrostem ⁽⁴⁾	2288 (at 1228 wide)	1353 (at 2077 high)	2.81
Pyrodur 10 mm ⁽⁵⁾ Pyrodur 10 mm IGU ⁽⁵⁾	2000 (at 1400 wide) Or	1400 (at 2000 high) Or	2.80
Pyrodur 13 mm ⁽⁵⁾	1673 (1673 wide)	1673 (1673 wide)	
Pyrodur 15/18 mm ⁽⁵⁾			
Pyrostop 15/18 mm IGU ⁽⁵⁾			
Pyranova 30 ⁽⁶⁾	3610	2900	8.41
The aspect ratio of the	glass may be unlimited within	these pane dimensions	

Page 12 of 20 Signed E/167

Pol ligg-





FireGlaze G30 or LP15 Strip for use in timber screens for periods of 30 minutes fire resistance (continued)

Table 5

	Table 3
(1)	The glazing beads shall be of hardwood with a minimum density of 610 kg/m³, sections, 40mm wide by 20mm high, square or chamfered and fixed using minimum no. 8, 38mm long steel screws at a maximum of 200mm centres and angled to pass under the face of the glass. The frame section shall be 63 mm by 105 mm (minimum) hardwood of minimum density 530 kg/m³
(2)	The glazing beads shall be of hardwood with a minimum density of 610 kg/m³, sections, 36.5mm wide by 20mm high, square or chamfered and fixed using minimum no. 8, 38mm long steel screws at a maximum of 200mm centres and angled to pass under the face of the glass. The frame section shall be 63 mm by 105 mm (minimum) hardwood of minimum density 530 kg/m³
(3)	The glazing beads shall be of hardwood with a minimum density of 640 kg/m³, sections, 23mm wide by 20mm high, square or chamfered and fixed using minimum M4, 50mm long steel screws at a maximum of 200mm centres and angled to pass under the face of the glass. The frame section shall be 45 mm by 92 mm (minimum) softwood/hardwood of minimum density 450 kg/m³
(4)	The glazing beads shall be of hardwood with a minimum density of 650 kg/m³, sections, 34mm wide by 20mm high, chamfered by 20° and fixed using minimum no. 8, 38mm long steel screws at a maximum of 200mm centres and angled to pass under the face of the glass. The frame section shall be 40 mm by 80 mm (minimum) hardwood of minimum density 650 kg/m³
(5)	The glazing beads shall be of softwood/hardwood with a minimum density of 510 kg/m³, sections, 25mm wide by 15mm high, chamfered by 25° and fixed using minimum 50 mm pins or screws, 150 mm centres, fixed at 35°. The frame section shall be 45 mm by 95 mm (minimum) softwood/hardwood of minimum density 510 kg/m³
(6)	The glazing beads shall be of softwood/hardwood with a minimum density of 450 kg/m³, sections, 20mm wide by 18mm high, square or chamfered by up to 10° and fixed using minimum 40 mm long steel screws at 400 mm centres (30° to glass). The frame section shall be 20 mm by 68 mm (minimum) softwood/hardwood of minimum density 450 kg/m³

Page 13 of 20 Signed E/167

fol ligg-





FireGlaze Compound and GL60 Liner in timber door leaves for periods of 60 minutes integrity

The glazing beads shall be of dark red hardwood sections of minimum density 600 kg/m³, 24mm wide by 28mm high, chamfered by 20° and fixed using No 8 wood screws 50mm long at a maximum of 150mm centres.

The apertures shall be lined with FireGlaze GL60 Liner 54mm by 2mm.

The glazing system shall be FireGlaze compound to full height of the beads by 4mm thick between the glass and the beads. Hardwood or non-combustible material setting blocks shall be used to achieve the required edge cover.

This Certificate of Approval relates to apertures of the sizes and using the glasses shown in Table 5 below when used in conjunction with FireGlaze Compound and GL60 Liner glazing method:

Table 5

Glass type	Maximum Pane dimension (mm) at any aspect ratio other than	Maximum Pane dimension (mm) at an aspect ratio of 1:1	Maximum Pane Area (m²)	
	1:1			
Pilkington UK Ltd Pyroshield 2	824	741	0.55	
Pyroguard UK Ltd Pyrostem	824	741	0.55	
Schott UK Ltd Pyran S	824	741	0.55	
Ceramic Glass Ltd Firelite	824	741	0.55	
Pilkington UK Ltd 10mm Pyrodur 60-10* 13mm Pyrodur 60-20*	824	741	0.55	
AGC UK Ltd Pyrobelite 12*	824	741	0.55	
Pilkington UK Ltd 15 or 18 mm Pyrostop 30/10 or 30/20*	824	741	0.55	
AGC UK Ltd Pyrobel 16 & 16EG*	824	741	0.55	
AGC UK Ltd Pyrobel 25 & 25EG*	824	741	0.55	
* Reduce width of beads	accordingly			
The aspect ratio of the g	The aspect ratio of the glass may be unlimited within these pane dimensions			

Page 14 of 20 Signed E/167

fol ligg-





FireGlaze Compound and GL60 Liner in timber door leaves for periods of 60 minutes integrity

For this application, the following conditions shall also apply:

- 1. The doorset, including door frame and associated building hardware, should have achieved at least 60 minutes fire resistance when tested, or subsequently assessed by one of the laboratories approved by CERTIFIRE as acceptable for this purpose, to BS 476: Part 22: 1987.
- 2. If the proposed doorset is to be used in double-leaf configuration, the test or assessment evidence should be applicable to double-leaf configurations. Likewise, if the proposed doorset is to be used in the unlatched configuration, the available evidence should be applicable to unlatched doorsets.
- 3. The proposed doorset should also have included a glazed aperture or apertures of the intended size, shape, area and number.
- 4. When used to glaze CERTIFIRE approved doorsets which have smaller apertures than allowed in this certificate, the aperture sizes specified in the doorset certificate shall take precedence.
- 5. The door leaves shall consist of timber faces coupled with timber or other cellulosic cores of minimum overall leaf thickness, 54 mm.

Page 15 of 20 Signed E/167

Pol ligg-





FireGlaze Compound and GL60 Liner in timber framed screens for periods of 60 minutes fire resistance

The timber for the screen shall have a minimum density of 600kg/m³ with a minimum section size of 90mm by 45mm. Ash and beech are not acceptable

The beads shall be a minimum of 36mm high for Pyroshield™2 Glass and 20 mm high for all other acceptable glasses. The beads shall be 28mm deep, chamfered by 25° and fixed using 75mm long No 8 wood screws offset by 15mm from the opposite face screws at a maximum of 200mm centres.

The aperture shall be lined with FireGlaze Liner 63mm x 2mm for PyroshieldTM2 and 54mm x 2mm for all other acceptable glasses.

The glass shall be glazed into the screen using FireGlaze Compound to full height of the beads by 4mm thick between the glass and the beads. Hardwood or non-combustible material setting blocks shall be used to achieve the required edge cover.

This Certificate of Approval relates to apertures of the sizes and using the glasses shown in Table 6 below when used in conjunction with FireGlaze Compound and Liner glazing method:

Table 6

Glass type	Maximum Pane dimension (mm) at any aspect ratio other than 1:1	Maximum Pane dimension (mm) At an aspect ratio of 1:1	Maximum Pane Area (m²)	
Pilkington UK Ltd Pyroshield 2	3057	2034	4.14	
Pyroguard UK Ltd Pyrostem	3057	2034	4.14	
Schott UK Ltd Pyran S	3000	2034	4.14	
AGC UK Ltd Pyrobel 16 & 16EG	2300	1660	2.76	
AGC UK Ltd Pyrobel 25 & 25EG	2300	1660	2.76	
Pilkington UK Ltd 23 mm Pyrostop 60-101 27mm Pyrostop 60-201	3000	2300	5.25	
Pilkington UK Ltd 10mm Pyrodur 60-10 13mm Pyrodur 60-20	2000	1673	2.8	
Ceramic Glass Ltd Firelite	2000	1673	2.8	
The aspect ratio of the glass may be unlimited within these pane dimensions				

Page 16 of 20 Signed E/167

Pal ligg-





FireGlaze 2000 and Liner in timber door leaves for periods of 60 minutes fire resistance

The glazing beads shall be of dark red hardwood sections, minimum density 600 kg/m^3 , 24mm wide by 28mm high, chamfered by 20° and fixed using No 8 wood screws 50mm long and fixed at a maximum of 150mm centres.

The apertures shall be lined with a FireGlaze GL60 Liner 54mm by 2mm.

The glazing material shall be FireGlaze 2000 25mm by 5mm thick between the bead and the glass. Hardwood or non-combustible material setting blocks shall be used to achieve the required edge cover.

This Certificate of Approval relates to apertures of the sizes and using the glasses shown in Table 7 below when used in conjunction with FireGlaze 2000 and Liner glazing method:

Table 7

Glass type	Maximum Pane dimension (mm) at any aspect ratio other than 1:1	Maximum Pane dimension (mm) at an aspect ratio of 1:1	Maximum Pane Area (m²)
Pilkington UK Ltd Pyroshield 2	824	741	0.55
Pyroguard UK Ltd Pyrostem	824	741	0.55
Schott UK Ltd Pyran S	824	741	0.55
Ceramic Glass Ltd Firelite	824	741	0.55
Pilkington UK Ltd 10mm Pyrodur 60-10* 13mm Pyrodur 60-20*	824	741	0.55
AGC UK Ltd Pyrobelite 12*	824	741	0.55
Pilkington UK Ltd 15 or 18 mm Pyrostop 30/10 or 30/20*	824	741	0.55
AGC UK Ltd Pyrobel 16 & 16EG*	824	741	0.55
AGC UK Ltd Pyrobel 25 & 25EG*	824	741	0.55
* Reduce width of beads a			
The aspect ratio of the glass may be unlimited within these pane dimensions			

Page 17 of 20 Signed E/167

Pal ligg-





FireGlaze 2000 and Liner in timber door leaves for periods of 60 minutes fire resistance

For this application, the following conditions shall also apply:

- 1. The doorset, including door frame and associated building hardware, should have achieved at least 60 minutes fire resistance when tested, or subsequently assessed by one of the laboratories approved by CERTIFIRE as acceptable for this purpose, to BS 476: Part 22: 1987.
- If the proposed doorset is to be used in double-leaf configuration, the test or assessment evidence should be applicable to double-leaf configurations. Likewise, if the proposed doorset is to be used in the unlatched configuration, the available evidence should be applicable to unlatched doorsets.
- 3. The proposed doorset should also have included a glazed aperture or apertures of the intended size, shape, area and number.
- 4. When used to glaze CERTIFIRE approved doorsets which have smaller apertures than allowed in this certificate, the aperture sizes specified in the doorset certificate shall take precedence.
- 5. The door leaves shall consist of timber faces coupled with timber or other cellulosic cores of minimum overall leaf thickness, 54 mm.

Page 18 of 20 Signed E/167

Pol ligg-





FireGlaze 2000 and Liner in timber framed screens for periods of 60 minutes fire resistance

The timber for the screen shall have a minimum density of 490kg/m³ with a minimum section size of 90mm by 40mm. Ash and beech are not acceptable.

The beads shall be a minimum of 37mm high by 28mm deep for Pyroshield[™]2 and 20mm high for all other acceptable glasses, chamfered by 25° and fixed using 75mm long No 8s angled wood screws offset by 15mm from the opposite face screws and fixed at a maximum of 180mm centres.

The glass shall be glazed into the screen using FireGlaze 2000 intumescent strip 34mm by 5mm (uncompressed), between the glass and the beads. A FireGlaze Liner, 63mm by 2mm is required to line the apertures. Hardwood or non-combustible material setting blocks shall be used to achieve the required edge cover.

This Certificate of Approval relates to apertures of the sizes and using glasses shown in Table 8 below when used in conjunction with FireGlaze 2000 and Liner glazing method:

Table 8

	lable o			
Glass type	Maximum Pane	Maximum Pane	Maximum Pane	
	dimension (mm) at	dimension (mm)	Area	
	any aspect ratio	at an aspect ratio	(m²)	
	other than 1:1	of 1:1		
Pilkington UK Ltd	3209	2150	4.61	
Pyroshield 2				
Pyroguard UK Ltd	3209	2150	4.61	
Pyrostem				
Schott UK Ltd	3209	2150	4.61	
Pyran S				
AGC UK Ltd	2300	1660	2.76	
Pyrobel 16 & 16EG				
AGC UK Ltd	2300	1660	2.76	
Pyrobel 25 & 25EG				
Pilkington UK Ltd	3000	2300	5.25	
23 mm Pyrostop 60-101				
27 mm Pyrostop 60-201				
Pilkington UK Ltd	60-202000	1673	2.8	
10mm Pyrodur 60-10				
13mm Pyrodur 60-20				
Ceramic Glass Ltd	2000	1673	2.8	
Firelite				
The aspect ratio of the glass n	nay be unlimited within th	ese pane dimensions.		

Page 19 of 20 Signed E/167

Pal ligg-





FIREGLAZE GLAZING SYSTEMS

Framing Systems - alternatives

Where possible, the applications detailed in CF221 describe generic framing systems that have achieved the relevant period of fire resistance when tested in conjunction with FireGlaze Glazing Methods. There are a number of alternative framing systems available which are also suitable for use with FireGlaze Glazing Methods, which may not have specific test evidence.

These systems are those listed in the CERTIFIRE Product Register as suitable for use with intumescent based glazing systems and up to the maximum sizes listed for the specific system. When the framing system is determined as suitable using this method, and the system shows sizes smaller than allowable by this certificate, the aperture sizes specified in the framing system certificate shall take precedence.

Production

This approval relates to on going production. Product and/or its immediate packaging is identified with the manufacturer's name, the product name or number, the CERTIFIRE name or name and mark, together with the CERTIFIRE certificate number and application when appropriate.

Page 20 of 20 Signed E/167

Pol ligg-